

	INDEX
Pressure Washer Hose	5-6
Fittings	6
Pressure Washer Hose Reels	7-9
Pressure Water Inlet Hose	10

OUR GLOBALPRESENCE

- **Australia**
- Austria
- Belgium
- Canada
- Denmark
- + Finland
- Germany

- == India
- Ireland
- Netherlands
- **III** Norway
- Poland
- Scotland
- South Africa
- **Spain**
- **Sweden**
- Switzerland
- E United Kingdom
- United States of America



BluBird develops technologically, sophisticated and innovative general purpose hoses and hose reels. Thanks to our 30 years of outstanding know-how in the industry we are able to serve a broad range of customer requirements in various countries, climates and working conditions. Blu-Bird is the only manufacturer in the world that makes both the hoses and the retractable metal hose reels that go on them.

BluBird products are manufactured in our ISO9001:2015 facility to the highest quality standards and they last 3x longer than other brands, offering a better return on investment for both residential and professional users.












PRESSURE WASHER HOSES & REELS

LIGHTEST
STRONGEST
MOST FLEXIBLE
100% RUBBER

Reinforced with Aramid





Pressure Washer Hoses

35% Lighter and more flexible than standard rubber pressure washer hoses

BluShield aramid braided 4100 psi pressure washer hose is the lightest and most flexible, 100% rubber pressure washer hose ever made. It has a 16,400 psi burst pressure rating with safety factor of 4:1. Using aramid fiber for the braiding instead of steel the blushield pressure washer hose doesn't have all of the negatives associated with wire braided pressure washer hoses. Aramid is 5x's stronger than steel yet it's lighter and more flexible. There are no safety issues with steel shards coming up through the cover or puncturing the core causing the hose to burst. The blushield pressure washer hose also carries an unmatched 1 year warranty against manufacturing defects.



			THE RESERVE OF THE PERSON OF T			
•	Up to 40% Lighter than Wire Braided Hose	Aramid Braided Reinforcement	More Flexible & Durable VS Wire Braids	‱	Handles Water upto 25	flexibility
Model#	SKU#	Descrip	tion	I.D	Length	Fitting
PW3806	10011303	Blushield Rubber Pressur	re Washer Hose 3/8" x 6'	3/8"	6'	3/8" M-NPT revolving + 3/8" M-NPT fixed
PW3815	10011313	Blushield Rubber Pressur	e Washer Hose 3/8" x 15'	3/8"	15'	3/8" M-NPT revolving + 3/8" M-NPT fixed
PW3835	10011326	Blushield Rubber Pressure	e Washer Hose 3/8" x 35'	3/8"	35'	3/8" M-NPT revolving + 3/8" M-NPT fixed
PW3850	10011333	Blushield Rubber Pressure	e Washer Hose 3/8" x 50'	3/8"	50'	3/8" M-NPT revolving + 3/8" M-NPT fixed
PW3850-CP	10011334	Blushield Rubber Pressure Washe	r Hose 3/8" x 50' w/ coupler plug	3/8"	50'	3/8" M-NPT revolving + 3/8" M-NPT fixed+ Coupler Plug
PW3875	10011344	Blushield Rubber Pressure	e Washer Hose 3/8" x 75'	3/8"	75'	3/8" M-NPT revolving + 3/8" M-NPT fixed
PW38100	10011305	Blushield Rubber Pressure	e Washer Hose 3/8" x 100'	3/8"	100'	3/8" M-NPT revolving + 3/8" M-NPT fixed
PW38100-CP	10011306	Blushield Rubber Pressure Washe	r Hose 3/8" x 100" w/ coupler plug	3/8"	100'	3/8" M-NPT revolving + 3/8" M-NPT fixed+ Coupler Plug
PW38200	10011317	Blushield Rubber Pressure	Washer Hose 3/8" x 200'	3/8"	200'	3/8" M-NPT revolving + 3/8" M-NPT fixed
PW3835-NM	10011329	Blushield Rubber Pressure Wash	er Non-Marking Hose 3/8" x 35'	3/8"	35'	3/8" M-NPT revolving + 3/8" M-NPT fixed
PW3850-NM	10011336	Blushield Rubber Pressure Wash	er Non-Marking Hose 3/8" x 50'	3/8"	50'	3/8" M-NPT revolving + 3/8" M-NPT fixed
PW3850-CP-NN	M 10011335	Blushield Rubber Pressure Washer w/ coup		3/8"	50'	3/8" M-NPT revolving + 3/8" M-NPT fixed
PW3875-NM	10011348	Blushield Rubber Pressure Wash	er Non-Marking Hose 3/8" x 75'	3/8"	75'	3/8" M-NPT revolving + 3/8" M-NPT fixed
PW38100-NM	10011308	Blushield Rubber Pressure Wash	er Non-Marking Hose 3/8" x 100'	3/8"	100'	3/8" M-NPT revolving + 3/8" M-NPT fixed
PW38100-CP-NI	и 10011307	Blushield Rubber Pressure Washer w/ coup		3/8"	100'	3/8" M-NPT revolving + 3/8" M-NPT fixed+ Coupler Plug

Blushield Rubber Pressure Washer Non-Marking Hose 3/8" x 200'

3/8" M-NPT revolving + 3/8" M-NPT fixed

PW38200-NM

10011320



Pressure Washer Hoses

Super Light and flexible than standard rubber pressure washer hoses

BluShield Polyester braided rubber pressure washer hoses are super light and flexible which helps with the coiling and ease of handling of the hose. These lightweight hoses are equipped with bend restrictor which reduces the bending stress near the couplings and increases the working efficiency by adding better control. These hoses have a 3000 PSI working pressure and a 1200 PSI safety burst factor (4:1). It has an unmatched 1 year warranty.



- 3000 PSI Working Pressure | 12000 PSI Burst Pressure
- · 1 year warranty
- 100% rubber construction
- Polyester woven braided reinforcement
- Maintains integrity under extreme weather conditions
- Ozone resistant
- Abrasion resistant
- Kink Resistant
- 4 finger grip bend restrictor for better use & easier control over the hose.







Non-Marking Design











\sim	
- A≱E	Cold weather
ΪĒ	flexibility
()	upto -20°F

Model#	SKU#	Description	I.D	Length	Fitting
10011297	PWP1425-CP	Blushield Rubber Pressure Washer Hose 1/4" x 25' w/ coupler plug	1/4"	25'	1/4" M-NPT revolving + 1/4" M-NPT fixed
10011301	PWP1450-CP	Blushield Rubber Pressure Washer Hose 1/4" x 50' w/ coupler plug	1/4"	50'	1/4" M-NPT revolving + 1/4" M-NPT fixed
10011296	PWP1425-2-NM	Blushield Pressure Washer Hose 1/4" x 25' - Non Marking Grey with M22	1/4"	25'	1/4" M-NPT revolving + 1/4" M-NPT fixed
10011300	PWP1450-2-NM	Blushield Pressure Washer Hose 1/4" x 50' - Non Marking Grey with M22	1/4"	50'	1/4" M-NPT revolving + 1/4" M-NPT fixed
10011292	PWP14100-2-NM	Blushield Pressure Washer Hose 1/4" x 100' - Non Marking Grey with M22	1/4"	100'	1/4" M-NPT revolving + 1/4" M-NPT fixed

M22 Connector



6

FEATURES

- Universal pressure washer coupler for connection between hose and spray guns & wands.
- Fits many brands of pressure washer spray guns and wands with M22 fittings
- Made of high quality brass, resistant to corrosion
- Working pressure up to 4500 psi

Inlet:3/8" NPT



Pressure Washer Hose Reels

The BluShield heavy duty retractable metal reels are constructed using 18 gauge powder coated steel that is highly resistant to rubbing, flaking, and rust. The reel features a heavy duty steel spring and an industry leading 12 point ratchet which helps lock out the hose at shorter lengths. Also, the reel features a rubber gasket that helps extend the life of the spring. The reels have an unmatched 1 year warranty.

Unmatched 1 year warranty

12 point ratchet system which helps lock out the hose at shorter lengths

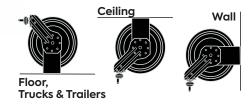
Can also be mounted on wall, ceiling or floor, trucks and trailers

Specialised internal system reduces the spring vibration, enables quieter operations & extends the life of spring

Includes 6' Lead-in hose



Mounting Options





Heavy Duty Pressure Washer Hose Reels

Blu () Shield

Heavy Duty Single Arm Retractable Pressure Washer Hose Reel (Medium)



Heavy Duty Dual Arm Retractable Pressure Washer Hose Reel (Large)

Heavy Duty Dual Arm Retractable Pressure Washer Hose Reel (Medium)



Heavy Duty Dual Arm Retractable Pressure Washer Hose Reel (Extra Large)

22 in.

19.50 in.

Reel Features

Unmatched 2 year warranty

18 gauge powder coated steel construction

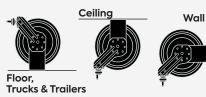
12 point ratchet system which helps lock out the hose at shorter lengths

Specialised internal system reduces the spring vibration, enables quieter operations & extends the life of spring

Includes 3' Lead-in hose of relevant brand

Stainless Steel Reel comes with stainless steel fasteners

Mounting Options



Four rollers reduce hose



12 point ratchet gearing system



21 in.

19.75 in.

Stainless Steel Dual Arm Retractable Pressure Washer Hose Reel (Large)



Comes with Rubber Gasket



2 Metal arms for extreme stability



Serial#	Model#	SKU#	Description	I.D	Length	Fitting
1	PWR1450-2-NM	10011369	Blushield Pressure Washer Hose Non Marking Reel Single Arm 1/4" x 50' with M22	1/4"	50'	1/4" M-NPT revolving + 1/4" M-NPT fixed
2	PWR3850	10011388	Blushield Dual Arm Retractable Rubber Pressure Washer Hose Reel 3/8" x 50' w/ 6' Lead-In Hose	3/8"	50'	3/8" M-NPT revolving + 3/8" M-NPT fixed
2	PWR3850-CP	10011390	Blushield Pressure Washer Hose Reel 3/8" x 50' with Coupler + Plug	3/8"	50'	3/8" M-NPT revolving + 3/8" M-NPT fixed+ Coupler Plug
3	PWR3875	10011391	Blushield Dual Arm Retractable Rubber Pressure Washer Hose Reel 3/8 x 75' w/ 6' Lead-In Hose	3/8"	75'	3/8" M-NPT revolving + 3/8" M-NPT fixed
4	PWR38100	10011386	Blushield Dual Arm Retractable Rubber Pressure Washer Hose Reel 3/8 x 100' w/ 6' Lead-In Hose	3/8"	100'	3/8" M-NPT revolving + 3/8" M-NPT fixed
4	PWR38100-CP	10011370	Blushield Pressure Washer Hose Reel 3/8" x 100' with Coupler + Plug	3/8"	100'	3/8" M-NPT revolving + 3/8" M-NPT fixed+ Coupler Plug
2	PWR3850-NM	10011380	Blushield Dual Arm Retractable Rubber Pressure Washer Non-Marking Hose Reel 3/8" x 50' w/ 6' Lead-In Hose	3/8"	50'	3/8" M-NPT revolving + 3/8" M-NPT fixed+ Coupler Plug
2	PWR3850-CP-NM	10011389	Blushield Pressure Washer Grey non Marking Hose Reel 3/8" x 50' with Coupler + Plug	3/8"	50'	3/8" M-NPT revolving + 3/8" M-NPT fixed+ Coupler Plug
3	PWR3875-NM	10011383	Blushield Dual Arm Retractable Rubber Pressure Washer Non-Marking Hose Reel 3/8" x 75' w/ 6' Lead-In Hose	3/8"	75'	3/8" M-NPT revolving + 3/8" M-NPT fixed
4	PWR38100-NM	10011371	Blushield Dual Arm Retractable Rubber Pressure Washer Non-Marking Hose Reel 3/8" x 100' w/ 6' Lead-In Hose	3/8"	100'	3/8" M-NPT revolving + 3/8" M-NPT fixed
4	PWR38100-CP-NM	10011387	Blushield Pressure Washer Grey non Marking Hose Reel 3/8" x 100' with Coupler + Plug	3/8"	100'	3/8" M-NPT revolving + 3/8" M-NPT fixed + Coupler Plug
5	PWRSS3850	10011392	Blushield Retractable Stainless Steel Rubber Pressure Washer Hose Reel 3/8" x 50' w/ 6' Lead-In Hose Dual arm	3/8"	50'	3/8" M-NPT revolving + 3/8" M-NPT fixed





Pressure Washer Inlet Hose

40% Lighter than Standard Rubber Water Hoses

The BluShield In-Let Hose is the perfect addition to your pressure washer set-up. Your pressure washer needs water in and the larger the diameter of your inlet hose the greater water flow is into your pressure washer. This means less interruption of the flow of water and allows your pressure washer to operate more efficiently. The BluShield In-Let Hose is 100% rubber and is the lightest, strongest, most flexible rubber water hose available anywhere.







PURPOSE:

Larger washers need more water More GPM reduces the chances of cavitation in the pressure washer

- Ozone resistant cover provides protection from extreme weather
- 4-Finger grip bend restrictor for easy use and better durability

Water Hose Flow

Hose I.D.	GPM @ 65 PSI	GPM @ 35 PSI
3/4"	17.10	10.90

500 Psi Burs Pres	st ssure 4:	Screety []	Flexibility in extreme conditions from -50°F to +190°F	ﷺ	Handles upto 212	: Hot Water !°F	Year Limited Warranty	
Model#	SKU#	De	scription		I.D	Length	Fitting	
BS3415-IH	10010601	BluShield Pressure Washe	er Inlet Hose Hose size 3/4'	' x 15'	3/4"	15'	2 x 3/4" GHT coupling	
BS3425-IH	10010604	BluShield Pressure Washe	r Inlet Hose Hose size 3/4"	x 25'	3/4"	25'	2 x 3/4" GHT coupling	





A DIVISION OF





Visit Website

Contact us:

sales@blubirdindustries.com | tel:+1.844.769.4673 30 N Gould St Ste 4025 Sheridan, WY 82801